

eISSN 2234-1757

Fisheries and

auatic Sciences

FAS

Length-based stock assessment of the pacific yellowtail emperor in the Southern Sulawesi, Indonesia

l Nyoman Suyasa<sup>1,\*</sup>, Alifah Fitam Rakhma Sari<sup>1</sup>, Siska Agustina<sup>2</sup>, Rian Prasetia<sup>2</sup>, Ratna Suharti<sup>1</sup>, Toni Ruchimat<sup>1,2</sup>, Budy Wiryawan<sup>2,3,4</sup>, Irfan Yulianto<sup>2,3</sup>

<sup>1</sup> Department Fisheries Resources Management, Jakarta Technical University of Fisheries (Poltek AUP), Jakarta 12520, Indonesia

<sup>2</sup> Fisheries Resource Center of Indonesia, Bogor 16129, Indonesia

**RESEARCH ARTICLE** 

Fish Aquat Sci. 2023;26(3):216-223

https://doi.org/10.47853/FAS.2023.e18

<sup>3</sup> Department of Fisheries Resource Utilization, IPB University, Bogor 16680, Indonesia

<sup>4</sup> Environmental and Conservation Sciences, College of SHEE, Murdoch University, Perth 6150, Australia

## Abstract

Check for updates

Pacific yellowtail emperor, *Lethrinus atkinsoni* Seale, 1910, is one of the most targeted reef fish species in Southern Sulawesi, Indonesia. Therefore, assessing its stock is important to understand the condition of the population, providing valuable inputs for sustainable fisheries management in the area. Here we assess the stock condition of *L. atkinsoni* in Southern Sulawesi, Indonesia, using the length-based spawning potential ratio model. A total of 4,887 individuals were collected from commercially small-scale fishers from January to October 2022. The total length, sex, and gonad maturity of the individuals were examined. We observed that the fish length ranged from 10.5 to 39.5 cm, with an average length of 23.3 cm. The sex ratio was equal (1:1.2) between male and female individuals. Length at first maturity and length at first capture were 23.4 and 19.6 cm, respectively. In addition, we observed a growth coefficient of 0.45/year, with an asymptotic length of 41.14 cm and natural mortality of 0.6/year. Based on these life history parameters, we observed the spawning potential ratio (SPR) value of 12%, indicating an unsustainable fishery level (SPR of < 30%). Further concerns related to the sustainability of the species and strategy to rebuild stock of the *L. atkinsoni* in Southern Sulawesi are of utmost importance.

Keywords: Lethrinus atkinsoni, Fisheries management, Length-based spawning potential ratio, Southern Sulawesi

## Introduction

Indonesia is the second world's largest fisheries producer (FAO, 2020), with coral reef fisheries contributing to Indonesian

fisheries productivity, estimated to reach a total of 800 thousand tons annually (MMAF, 2022). As a result, coral reef fishes are economically important commodities in Indonesia, demanded by domestic and international markets, such as Singapore and

Received: Nov 29, 2022 Revised: Feb 9, 2023 Accepted: Feb 10, 2023 \*Corresponding author: I Nyoman Suyasa

Department Fisheries Resources Management, Jakarta Technical University of Fisheries (Poltek AUP), Jakarta 12520, Indonesia Tel: +62-21-7806874, E-mail: soeyasa.aup@gmail.com

This is an Open Access article distributed under the terms of the Creative Commons Attribution Non-Commercial License (http://creativecommons.org/licenses/bync/4.0/) which permits unrestricted non-commercial use, distribution, and reproduction in any medium, provided the original work is properly cited. Copyright © 2023 The Korean Society of Fisheries and Aquatic Science Hong Kong (Rizal et al., 2018). However, due to its high demand, populations of some reef fish species are threatened across the country (Campbell et al., 2013).

Reef fish of the family Lethrinidae (emperors) are abundant in tropical and subtropical regions where coral reefs, seagrass beds, and mangrove forest areas are their habitats (Young & Martin, 1982). Fishes within the family are one of the significant food resources in the Western Pacific and Indian Oceans due to their high catch amount (Carpenter & Allen, 1989). Among the lethrinids, the *Lethrinus atkinsoni*, known as pacific yellowtail emperors, is a highly targeted fish by local fishers in Indonesia (Mayunar, 1996), including in the Southern Sulawesi region (Agustina et al., 2021). There are numerous studies concerning the growth and biological parameters of the *L atkinsoni* (Currey et al., 2013; Ebisawa, 1999; Prihatiningsih et al., 2021; Rumania et al., 2020), while no studies yet about the status of its stock in Indonesia, particularly in the Southern Sulawesi region.

About 90%–95% of fishers in Indonesia are small-scale yet generating significant contributions for coastal communities (Sari et al., 2021). Small-scale fisheries often referred to as artisanal fisheries, is a traditional fishery that involves fishing households and uses relatively small fishing vessels and short fishing trips. The catch is mainly for local consumption. Most fishers in Southern Sulawesi are small-scale, contributing significantly to social and economic conditions in the area as the primary source of livelihood, providing food for the community. The fishers and the local community are dependent on fish resources. Accordingly, they are vulnerable to any change that disrupts their harvest (Wiyono, 2011). Therefore, effective management of small-scale fisheries in the area is crucial for the community.

Southern Sulawesi is one of Indonesia's crucial regions for coral reef fisheries, where the world's 3rd most extensive coral reef atoll is found (Malik et al., 2018). The coral reefs are home to more than 500 reef fish species, including the highly demanded reef fish emperors of the family Lethrinidae (Muhidin et al., 2019). However, the coral reefs there are being threatened due to destructive fishing activities by explosives and cyanide (Panuluh et al., 2020). Despite being one of the most important fishery commodities in Indonesia, the potential of lethrinid fish and its utilization status are still poorly understood (Restiangsih & Muchlis, 2019). In addition, the impact of fishing activities in Southern Sulawesi is not yet fully known due to limited data (Agustina et al., 2021). This limited status and trend certainly affect fishery management, hampering its resources to be sustainably managed (Rizal et al., 2018). In this context, identifying biological characteristics and assessing the stock condition of lethrinid fish is necessary to improve fisheries management in the area. This study aims to assess the stock status of *L. atkinsoni* in Southern Sulawesi, Indonesia. The species' biological characteristics and stock conditions were investigated using the length-based stock assessment approach.

# **Materials and Methods**

### Study site and sample collection

This study was conducted in Southern Sulawesi, Indonesia (Fig. 1), from January to October 2022. A total of 4,887 individuals of *L. atkinsoni* (Fig. 2) were collected from three landing sites; the Tarupa Besar, Rajuni Kecil, and Latondu Besar. The samples were commercially caught by small-scale handline and speargun fishers. The samples were measured to the nearest millimeter in total length.

From those total samples, in April and May 2022, 152 individuals of *L. atkinsoni* were examined for their sex and gonad maturity following West (1990). The sex of each sample was determined through macroscopic examination after dissection, whereby the shape and color of the testis and ovaries were used to assign the gonadal maturity of the fish.

#### **Data analysis**

The sex ratio of *L. atkinsoni* was estimated and tested for the significant differences in the proportion of males and females for a theoretical 1:1 relation using a Chi-square ( $\chi^2$ ) equation (Kenney & Keeping, 1951) following the formula:

$$X^2 = \sum \frac{(O-E)^2}{E}$$

Where O is the observed number of males and females; E is the expected number of males and females.

We assessed the fish stock using the length-based spawning potential ratio (LBSPR) model (Hordyk et al., 2015). The lifehistory parameters and length frequency distribution data were examined as its input. The life-history parameters consist of growth coefficient (k), asymptotic length (L $\infty$ ), natural mortality (M), length at first capture (Lc) and length at first maturity (Lm). Growth parameters (i.e., k and L $\infty$ ) were estimated by the von Bertalanffy growth model (Sparre & Venema, 1998) using the "TropFishR" package in Rstudio (Mildenberger et al., 2017), following the formula:

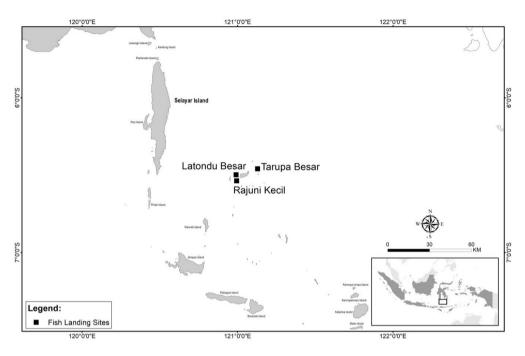


Fig. 1. Map of the study area where data of *Lethrinus atkinsoni* were collected from three landing sites in Southern Sulawesi, Indonesia.



Fig. 2. A sample of Lethrinus atkinsoni caught from small-scale fishers in Southern Sulawesi, Indonesia.

$$Lt = L \infty [1 - e^{-K(t-t0)}]$$

Where  $L\infty$  is the mean maximum length, k is a growth coefficient, and  $t_0$  is the theoretical age at a size 0.

M was calculated following the Pauly empirical equation (Pauly, 1980):

 $Log(-t_0) = -0.3922 - 0.2752 log(L\infty) - 1.038 log(K)$ 

Lm was analyzed following the formula of Spearman-Karber (Udupe, 1986):

$$m = \left[ Xk + \frac{X}{2} \right] - \left( X \sum pi \right)$$

With 95% confidence interval, it was calculated as:

$$Lm = anti \log \left( m \pm 1.96 \times \sqrt{X^2 \sum \frac{pi \times qi}{ni - 1}} \right)$$

Where:  $m = \log of$  fish length at first mature gonad;  $Xk = \log of$  mean length value at first mature gonad;  $X = \log of$  median of last length at first mature gonad;  $X = \log of$  increased length of the fish at the median; Pi = the proportion of mature gonad at the interval of ith with the number of fish at the interval of ith; ni = number of mature gonad at the interval of ith; qi = 1 - pi; M = antilog m of the length of first matured gonad.

The Lc was analyzed based on the logistic curve from the selection ogive function (Sparre & Venema, 1998). The recruitment pattern was estimated by backward projection using length frequency distribution data based on the von Bertalanffy growth curve (Mildenberger et al., 2017; Pauly, 1984).

## Results

#### Size frequency distribution

The length range of *L. atkinsoni* was from 10.5 to 39.5 cm, with most individuals observed within the 22–24 cm size class (Fig. 3) with an average length of  $23.25 (\pm 3.93 \text{ cm})$ .

## Sex ratio

From 152 samples of *L. atkinsoni* that were collected for gonad investigation, we found 83 female and 69 male individuals. The sex ratio (male:female) was 1:1.2, with the observed proportion was statistically not significantly different (p > 0.05).

#### Life history parameters and spawning potential ratio

We observed that the L $\infty$  of *L. atkinsoni* was 41.14 cm (Table 1). The k of the species was 0.45/year, indicating a high growth rate (k > 0.3; Froese, 2005). The M of the species was 0.6/year, with theoretical age at length 0 cm (t0) was -0.33 years (Table 1). The Lm of the species was 23.40 cm, with the Lc was 19.59 cm (Table 1 and Fig. 4). Based on the LBSPR model, we observed that the spawning potential ratio (SPR) of the *L. atkinsoni* in Southern Sulawesi was 12%, indicating an unsustainable level of the stock condition (SPR < 30%) (Ault et al., 2008).

#### **Recruitment pattern**

We observed that *L. atkinsoni* in Southern Sulawesi was a partial spawner, with a range of monthly recruitment of 2%-15 % (Fig.

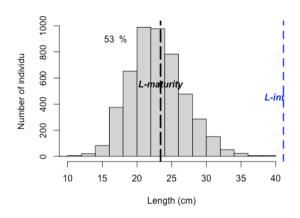


Fig. 3. Length frequency distribution of *Lethrinus atkinsoni* that were collected from three landing sites in Southern Sulawesi, Indonesia.

Table 1. Life history parameters and SPR of Lethrinus atkinsoni
in Southern Sulawesi, Indonesia

Parameter	Unit	Value
Asymptotic length	cm	41.14
Growth coefficient	Per year	0.45
The theoretical age at a length 0 cm	year	-0.33
Natural mortality	Per year	0.60
Length at first maturity	cm	23.40
Length at first capture	cm	19.59
SPR	%	12

SPR, spawning potential ratio.

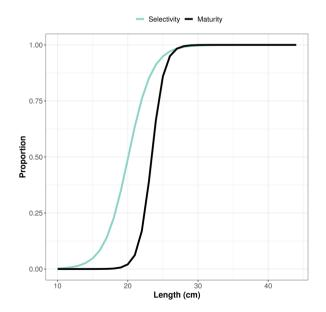


Fig. 4. Maturity and selectivity curve of *Lethrinus atkinsoni* in Southern Sulawesi, Indonesia.

5). The peaks of recruitment were observed in April (15%), July (15%) and November (12%). The recruitment patern occurring in these months is likely influenced by the annual upwelling event in the respective area (Utama et al., 2017). According to Klein et al. (2018), the recruitment pattern revealed a strong relationship with the upwelling.

## Discussion

This study is the first finding of the length-based stock assessment of *L. atkinsoni*, the pacific yellowtail emperor, in Southern Sulawesi, Indonesia. We provide scientific information regarding the biological characteristics of the species, providing valuable input for fisheries management in the region. Based on the biological characteristics, we found that the population of this emperor was harvested at an unsustainable level.

The length range of the *L. atkinsoni* in Southern Sulawesi was from 10.5 to 39.5 cm. In other sites within Indonesia, the ranges of the conspecific were from 15.1 to 32.5 cm and from 12.0 to 37.7 cm in East Seram (Rumania et al., 2020) and Wakatobi (Prihatiningsih et al., 2021), respectively. In the Great Barrier Reef, Australia, the maximum length reported was 48 cm (Currey et al., 2013). While the range was similar among sites within Indonesia, the length of the fish was relatively smaller compared to the conspecific in Australia (Currey et al., 2013). This discrepancy might be due to ecological and environmental conditions between Indonesia and Australia, such as water quality, genetics, catch rate, and food abundance (Nikolskii, 1963), which can affect the biological condition of the fish.

In the present study, we found that the sex ratio of L.

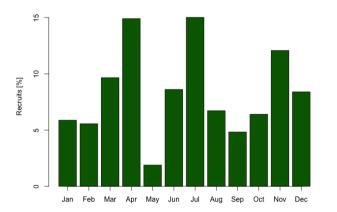


Fig. 5. Recruitment pattern of *Lethrinus atkinsoni* in Southern Sulawesi, Indonesia.

atkinsoni in Southern Sulawesi was equal between male and female individuals. Similarly, the sex ratio of the conspecific in the Wakatobi was equal (sex ratio male:female = 0.55:1.00;Prihatiningsih et al., 2021). Variations in the sex ratio can be affected by several factors, including behavior patterns, mortality, and growth rates between male and female individuals, spawning behavior, sexual maturity, length distribution due to its depth ranges, and length (or age) of the individuals (Effendie, 1997; Nikolskii, 1963). However, a note should be taken into consideration that L. atkinsoni is protogynous hermaphroditism species, with the length of sexual transition was reported between 23.0 and 23.9 cm fork length (FL) off Yaeyama and between 30.0 and 30.9 cm FL off Okinawa (Ebisawa, 1999). In protogynous species, the exact effect of fishing pressure on stock dynamics is complex (Alonzo & Mangel, 2004). In the case of the present study, no data on sexual transition length was reported on the species from the area. Accordingly, further measures of fishery management for the species might be challenging.

We observed that the k of *L. atkinsoni* was 0.46/year, with an  $L\infty$  of 41.14 cm. Based on Froese (2005), the k value of a higher growth rate is above 0.3/year. In areas close to the equator (i.e., tropical region), *L. atkinsoni* tends to have higher k values than the conspecific in higher latitudes (Table 2). Higher annual seawater temperatures in the tropic might affect the higher growth rate of *L. atkinsoni* (Gislason et al., 2010).

The Lm of L. atkinsoni in Southern Sulawesi was 23.40 cm at the age of approximately 1.5 years. The Lm in the present study was relatively lower compared to the conspecific in the Wakatobi (Lm for male = 30.7 cm; Lm for female = 27.18 cm; Prihatiningsih et al., 2021) but relatively higher in Japan (Ebisawa, 1999) with the Lm of 19 cm FL off Yaeyama and 21 cm FL off Okinawa. The Lm discrepancy was presumably due to the influence of environmental factors, including nutrient conditions, seawater temperature, irradiation, as well as species feeding habits and physiological conditions of fish, and the location of the fishing ground (Lagler et al., 1963; Udupe, 1986; Wootton, 1985). Latitudinal difference of more than 5° was thought to cause differences in age and length at first gonad maturity (Effendie, 1997). Moreover, high fishing pressure could affect the Lm, where rapid maturation was found as a strategy for fish populations to cope with high fishing pressure (Restiangsih & Amri, 2019). The rate of fishing pressure in Southern Sulawesi is relatively higher than in Wakatobi (Fatma et al., 2021). To maintain its population, L. atkinsoni in Southern Sulawesi was likely to follow a similar strategy where they tend to have rapid

Location	Asymptotic length (cm)	Growth coefficient (/year)	References
Yaeyama, Japan	30.9 (FL)	0.186	Froese & Pauly (2022)
Great Barrier Reef and Eastern Torres Strait, Australia	32.5 (FL)	0.32	Froese & Pauly (2022)
Northern coast, Fiji	42.8 (SL)	0.29	Froese & Pauly (2022)
Okinawa, Japan	35.1 (SL)	0.26	Froese & Pauly (2022)
Great Barrier Reef, Australia	32.2 (FL)	0.32	Currey et al. (2013)
Nakatobi, Indonesia	38.2 (FL)	0.44	Prihatiningsih et al. (2021)
East Seram, Indonesia	34.2 (TL)	0.42	Rumania et al. (2020)
Southern Sulawesi, Indonesia	40.5 (TL)	0.40	This study

FL, fork length; SL, standard length; TL, total length.

maturation to cope with high fishing pressure.

We observed that the average size of the Lc of *L. atkinsoni* in Southern Sulawesi was 19.59 cm at the age of approximately 1.1 years. The Lc was lower than the Lm, indicating that local fishers in Southern Sulawesi also caught a proportion of immature individuals (Fig. 4). Based on the size frequency distribution (Fig. 3), about 53% of immature individuals were caught by the local fishers. In addition, we found that the peak of recruitment of *L. atkinsoni* occurred in April, July, and November. This information can predict the spawning period of *L. atkinsoni* in Southern Sulawesi (Agustina et al., 2019), which can provide input to fisheries managers to apply temporary fishing closure.

Based on the LBSPR model, the SPR of L. atkinsoni in Southern Sulawesi was 12%, indicating that the population was harvested at an unsustainable level. The low SPR values (< 30%) can reduce the ability of spawning stock biomass to produce adult stock in the structure of the population (Ault et al., 2008). This low SPR reflects a reduction in the number of young fish, thereby triggering a decrease in spawning stock and limiting the number of eggs produced. The SPR, as the biological reference point, is used to define safe levels of fishery harvesting and as benchmarks against which the actual status of a fish stock can be measured (Collie & Gislason, 2001). Management actions to rebuild the biomass of the species are needed to increase SPR above the threshold (> 30%), which can be achieved by reducing fishing intensity, temporary fishing closure, and regulating the harvest size limit. Further management actions are needed to rebuild the stock of the species in the area to ensure a sustainable fishery.

## **Competing interests**

No potential conflict of interest relevant to this article was reported.

## **Funding sources**

Not applicable.

### Acknowledgements

We thank local fishers and traders in the Tarupa, Rajuni, and Latondu villages in Southern Sulawesi, Indonesia, for their support in conducting data collection.

### Availability of data and materials

Upon reasonable request, the datasets of this study can be available from the corresponding author.

## Ethics approval and consent to participate

This article does not require IRB/IACUC approval because there are no human and animal participants.

## ORCID

I Nyoman Suyasa https://orcid.org/0000-0003-4508-0051 Alifah Fitam Rakhma Sari https://orcid.org/0000-0002-1609-7738 Siska Agustina https://orcid.org/0000-0003-0000-8072 **Rian Prasetia** https://orcid.org/0000-0003-1492-0804 Ratna Suharti https://orcid.org/0000-0003-3953-7027 Toni Ruchimat https://orcid.org/0000-0003-0012-2967 Budy Wiryawan https://orcid.org/0000-0003-1958-5769 Irfan Yulianto https://orcid.org/0000-0003-4116-9171

## References

Agustina S, Hartati ID, Gunar ANF, Sudarman, Muchtar I, Rahmayanti R, et al. Technical report on reef fisheries conditions in the Taka Bonerate National Park. Bogor: Wildlife Conservation Society; 2021.

Agustina S, Panggabean AS, Natsir M, Retroningtyas H, Yulianto

I. Yield-per-recruit modelling as biological reference points to provide fisheries management of leopard coral grouper (*Plectropomus leopardus*) in Saleh Bay, West Nusa Tenggara. IOP Conf Ser: Earth Environ Sci. 2019;278:012005.

- Alonzo SH, Mangel M. The effects of size-selective fisheries on the stock dynamics and sperm limitation in sex-changing fish. Fish Bull. 2004;102:1-13.
- Ault JS, Smith SG, Luo J, Monaco ME, Appeldoorn RS. Lengthbased assessment of sustainability benchmarks for coral reef fishes in Puerto Rico. Environ Conserv. 2008;35:221-31.
- Campbell SJ, Kartawijaya T, Yulianto I, Prasetia R, Clifton J. Co-management approaches and incentives improve management effectiveness in the Karimunjawa National Park, Indonesia. Mar Policy. 2013;41:72-9.
- Carpenter KE, Allen GR. FAO Species Catalogue. Vol. 9. Emperor Fishes and Large-Eye Breams of the World (Family Lethrinidae). An Annotated and Illustrated Catalogue of Lethrinid Species Known to Date. FAO Fisheries Synopsis No. 125, 1989;9:118.
- Collie JS, Gislason H. Biological reference points for fish stocks in a multispecies context. Can J Fish Aquat Sci. 2001;58:2167-76.
- Currey LM, Williams AJ, Mapstone BD, Davies CR, Carlos G, Welch DJ, et al. Comparative biology of tropical *Lethrinus* species (Lethrinidae): challenges for multi-species management. J Fish Biol. 2013;82:764-88.
- Ebisawa A. Reproductive and sexual characteristics in the pacific yellowtail emperor, *Lethrinus atkinsoni*, in waters off the Ryukyu Islands. Ichthyol Res. 1999;46:341-58.
- Effendie MI. Biologi perikanan. Yogyakarta: Yayasan Pustaka Nusatama; 1997.
- Fatma, Mallawa A, Najamuddin, Zainuddin M, Ayyub FR. A study of brown-marbled grouper (*Epinephelus fuscoguttatus*) population dynamics in Takabonerate National Park Waters, South Sulawesi, Indonesia. Biodiversitas. 2021;22:4298-307.
- Food and Agriculture Organization of the United Nations [FAO]. The state of world fisheries and aquaculture 2020: sustainability in action. Rome: FAO; 2020.
- Froese R. Life-history strategies of recent fishes: a meta-analysis [Ph.D. dissertation]. Kiel: Christian-Albrecht University of Kiel; 2005.
- Froese R, Pauly D. *Lethrinus atkinsoni* Seale 1910, pacific yellowtail Emperor [Internet]. Fishbase. 2022 [cited 2022 Nov

17]. https://www.fishbase.se/summary/1854

- Gislason H, Daan N, Rice JC, Pope JG. Size, growth, temperature and the natural mortality of marine fish. Fish Fish. 2010;11:149-58.
- Hordyk A, Ono K, Valencia S, Loneragan N, Prince J. A novel length-based empirical estimation method of spawning potential ratio (SPR), and tests of its performance, for smallscale, data-poor fisheries. ICES J Mar Sci. 2015;72:217-31.
- Indonesian Ministry of Marine Affairs and Fisheries [MMAF]. The decision of the Indonesian minister of marine and fisheries number 19 in 2022: estimation of potential fish resources, number of fish catches allowed, and utilization rate of fish resources in the fisheries management areas of the Republic of Indonesia [Internet]. MMAF. 2022 [cited 2022 Oct 27]. https://kkp.go.id/an-component/media/ upload-gambar-pendukung/DitJaskel/peraturan/Kepmen%20KP%20Nomor%2019%20Tahun%202022%20 tentang%20Estimasi%20Potensi%2C%20JTB%20dan%20 Tingkat%20Pemanfaatan%20SDI%20di%20WPPNRI.pdf
- Kenney JF, Keeping ES. Mathematics of statistics: part 2. New York, NY: D. van Nostrand Princeton; 1951. p. 330-32.
- Klein M, van Beveren E, Rodrigues D, Serrão EA, Caselle JE, Goncalves EJ, et al. Small scale temporal patterns of recruitment and hatching of Atlantic horse mackerel (L.) at a nearshore reef area. Fish Oceanogr. 2018;27:505-16.
- Lagler KE, Bardach JE, Miller RR. Ichthylogy. New York, NY: John Wiley and Sons; 1962.
- Malik MDA, Kholilah N, Kurniasih EM, Sembiring A, Pertiwi NPD, Ambariyanto A, et al. Biodiversity of cryptofauna (decapods) and their correlation with dead coral *Pocillopora* sp. volume at Bunaken Island, North Sulawesi. IOP Conf Ser: Earth Environ Sci. 2018;116:012053.
- Mayunar. The economically important reef fishes for export and its potential commodities for aquaculture. Oseana. 1996;21:23-31.
- Mildenberger TK, Taylor MH, Wolff M. TropFishR: an R package for fisheries analysis with length-frequency data. Methods Ecol Evol. 2017;8:1520-27.
- Muhidin, Pardede S, Apriliano VJ, Rizki PH. Status of reef ecosystem in Taka Bonerate National Park in 2019. Bogor: Wildlife Conservation Society-Indonesia Program; 2021.
- Nikolskii GV. The ecology of fishes. London: Academic Press; 1963.
- Panuluh GD, Refah B, Arifin M, Tavo MH, Yulianto S. Marine protected area management: case study of the Jinato Island,

Taka Bonerate National Park. In: Seminar Nasional Tantangan dan Peluang Pengelolaan Perikanan Kelautan Berkelanjutan Menyongsong Sustainable Development Goals (SDG's); 2019; Malang.

- Pauly D. Fish population dynamics in tropical waters: a manual for use with programmable calculators. Manila: International Center for Living Aquatic Resources Management; 1984.
- Pauly D. On the interrelationships between natural mortality, growth parameters, and mean environmental temperature in 175 fish stocks. ICES J Mar Sci. 1980;39:175-92.
- Prihatiningsih, Muchlis N, Pane ARP, Herlisman, Hartati ST. Reproductive and growth of pacific yellowtail emperor (*Le-thrinus atkinsoni* Seale, 1910) in Wakatobi waters, Southeast Sulawesi. Bawal. 2021;13:111-22.
- Restiangsih YH, Amri K. Biological aspects and food habits of skipjack tuna (*Katsuwonus pelamis*) in flores sea and adjacent waters. Bawal. 2019;10:187-96.
- Restiangsih YH, Muchlis NDN. Biological aspects of pink ear emperor, *Lethrinus lentjan* (Lacepede, 1802) in Bangka and adjacent waters. J Iktiologi Indones. 2019;19:115-26.
- Rizal M, Munandar, Jaliadi. Characteristics of reef fishing landed in landing fish Ujong Baroh in Aceh Regency. J Perikanan Terpadu. 2018;1:53-65.
- Rumania AG, Mosse JW, Ongkers OTS. Population parameters of some reef fishes in the East Seram sub-district waters. Agrikan: J Agro Fish. 2020;12:360-8.
- Sari I, Ichsan M, White A, Raup SA, Wisudo SH. Monitoring small-scale fisheries catches in Indonesia through a fishing logbook system: challenges and strategies. Mar Policy. 2021;134:104770.
- Sparre P, Venema CS. Introduction to tropical fish stock assessment: part I: manual. Rome: FAO; 1998.
- Udupe KS. Statistical method of estimating the size at first maturity in fishes. Fishbyte. 1986;4:8-10.
- Utama FG, Atmadipoera AS, Purba M, Sudjono EH, Zuraida R. Analysis of upwelling event in Southern Makassar strait. IOP Conf Ser: Earth Environ Sci. 2017;54: 012085.
- West G. Methods of assessing ovarian development in fishes: a review. Austral J Mar Freshw Res. 1990;41:199-222.
- Wiyono ES. Reorientation of small-scale fisheries management [Internet]. 2011 [cited 2022 Nov 10]. http://repository. ipb. ac.id/handle/123456789/53708
- Wootton RJ. Energetics of reproduction. In: Tytler P, Calow P, editors. Fish energetics: new perspectives. Dordrecht:

Springer. p. 231-54.

Young PC, Martin RB. Evidence for protogynous hermaphroditism in some lethrinid fishes. J Fish Biol. 1982;21:475-84.